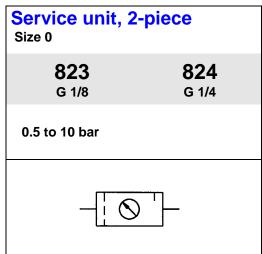


Compressed air conditioning





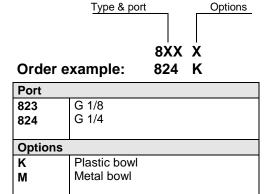
Characteristics

Type	823 K	824 K	
Port	G 1/8	G 1/4	
Pressure gauge port	G	G 1/8	
Type of construction	 Centrifugal filter 	5	
	Sintered filter element		
	 Diaphragm pressure regulator with 		
	self-relieving design		
	- Proportional lubricator		
Input pressure p₁	Max. 16 bar with plastic bowl		
	Max. 25 bar with n	netal bowl	
Control range p ₂	0.5 to 10 bar	0.5 to 10 bar	
Mounting position	Vertical, drain valv	Vertical, drain valve at bottom	
Mounting type	Bracket on regula	Bracket on regulator, hole Ø30.5	
Medium temperature	-10 to 60 °C (othe	-10 to 60 °C (other temperature	
Ambient temperature		-10 to 60 °C ranges on request)	
Filter rating		40 μm, 5 μm (standard)	
Bowl capacity	Filter: Max. 16 cm	Filter: Max. 16 cm³ condensate	
-	Oil-mist lubricate	or: 17 cm ³	
Condensate drain	Manual		
	Semi-automatic or	n request	
Weight [g]	500	500	

Materials

Part	Material
Head piece (body)	Z 410
Spring bonnet	POM-brass
Diaphragm	NBR-brass
Pressure spring	Galvanised steel
Valve cone	NBR-brass
Valve seat	PA-NBR
Counter-pressure spring	Stainless steel
O-ring 30 x 2	NBR
Filter element 40 µm	Bronze
Condensate bowl	Polycarbonate
Air deflector	ABS
Filter holder	PA
Oil bowl	Polycarbonate
Oil fill plug	Brass-NBR
Sight dome	PA
Sight dome -metal	Zinc-glass-NBR

Ordering information



Description

- Standard design
- Pressure setting can be locked by pushing the knob down
- Independent of inlet pressure
- Pressure gauge Ø40 included
- Filter rating acc. to ISO 4003, glass bead test
- Oil can be filled under pressure

Recommended oil

Special pneumatic oil 32

Viscosity at 40°C: 32 cSt [mm²/s] Temperature range: -35 to +85°C

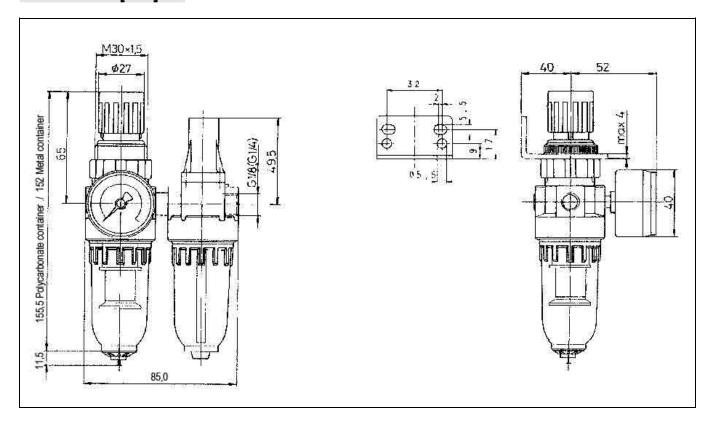
Oil bowls made of plastic (polycarbonate) are corroded by additives, anti-freeze agents and synthetic oils. We therefore recommend using mineral oils from approx. 22 to 32 cSt or up to 68 cSt in conjunction with impact tools. Metal bowls and metal sight domes should be

used for all other oil grades as well as antifreeze agents.



Compressed air conditioning

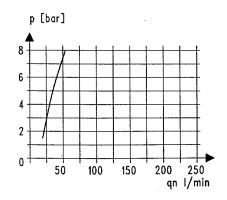
Dimensions [mm]



Flow characteristic

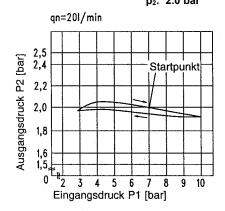
p₂ [bar] p₁ = 8 bar 8 6 4 2 0 100 200 300 400 500 qn l/min

Lubricator operating limit



Hysteresis

Hysteresis of p_2 as a function of rising (falling) p_1 at a constant draw-off rate QN 20 l/min Basic setting (starting point): p_1 : 7.0 bar p_2 : 2.0 bar



Flow rates

Flow rates at $p_1 = 8 bar$

Output pressure p ₂ = [bar]		6
Nominal flow ($\Delta_p = 1 \text{ bar}$)	QN m³/h	21
γ ,	l/min	350

Accessories

	_
Designation	Order No.
Mounting bracket with nut R 11-55	MV 30
Metal bowl (filter)	640/11
Metal bowl (lubricator)	740/11
Plastic bowl (filter)	640/1
Plastic bowl (lubricator)	740/01
Plastic bowl with automatic drain (filter)	KS 11 F-A
Automatic drain	655.6.900

Main spare parts

Part	Part No.
→ Set of wearing parts Sight dome (polycarbonate) Sight dome (metal) Assembly adapter for metal Sight dome Filter element 5 µm Filter element 40 µm	22.501.4 760.7.990 760.7.992 760.7.1135 611.6.905 640.6.940
Pr. gauge ∅40, G1/8 0 to 10 bar 0 to 16 bar	110.46-KD 110.47-KD