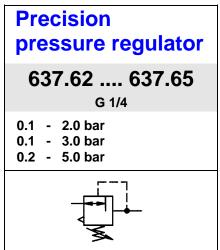


Compressed air conditioning





Characteristics

Order No.	637.62	637.63	637.65
Connecting thread		G 1/4	
Pressure gauge connection	G 1/4		
Type of construction	Diaphragm pressure regulator with secondary ventilation		
Max. input pressure p ₁	16 bar		
Control range p ₂	0.1-2.0 bar / 0.1-3.0 bar / 0.2-5.0 bar		
Internal air consumption	0.2 l/min, depending on secondary pressure		
Mounting position	Any / Note arrow		
Mounting type	Panel mounting, hole circle Ø20.5 Bracket		
Medium temperature	-10 to 60 °C		•
Ambient temperature	-10 to 60 °C		
Weight [g]	910		

Materials

Part	Material
Head piece (housing)	Zinc - Z 410
Adjusting screw	Stainless steel
Diaphragms	NBR-stainless steel
Compression spring	Galvanised steel
Valve plug, complete	NBR-stainless steel
Back-pressure spring	Stainless steel
O-ring 52.07 x 2.62	NBR
Valve seat	Al
Cover	Al

Accessories

Designation	Order
Fixing bracket with screws	H 820

Description

- -. Regulator contains no non-ferrous metals
- Double nipples (G 1/4) are required for connecting to several devices
- Pressure setting can be locked with lock nut
- Flow direction indicated by arrows
- Inlet in direction of arrows
- Pressure gauge **not** included in scope of supply, can be mounted on both sides
- Panel mounting with nut on cover
- Wall mounting with fixing bracket on housing

Applications

Precision regulator for use in open and closed-loop control systems in process engineering, the chemical industry, petroleum recovery and processing, metallurgy, the paper industry, etc.

Handling

 The controller is only allowed to be operated with micro-filtered air (section 1)

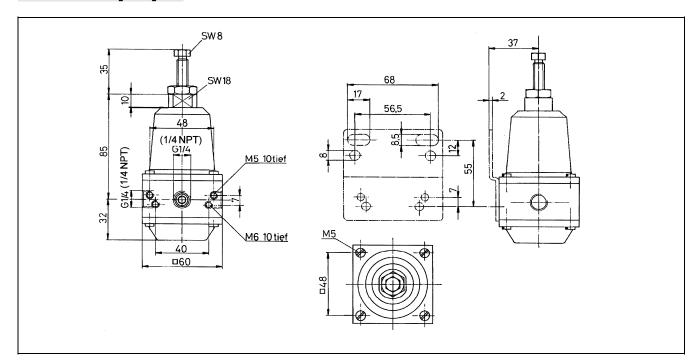
Main spare parts

Part	Part No.
Wearing parts set	22.662.4
-Diaphragms, cmpl.	
-Valve plug, cmpl.	
-Valve seat	
-O-ring 52.07x2.62	

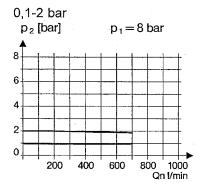


Compressed air conditioning

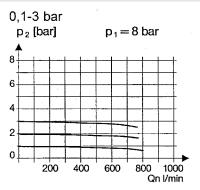
Dimensions [mm]



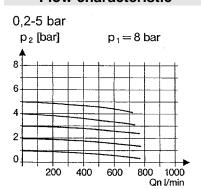
Flow characteristic



Flow characteristic



Flow characteristic



Hysteresis

Hysteresis of **p2** as a function of rising (falling) **p1** with a constant draw-off quantity

QN 20 I/min

Basic setting (starting point): p1: 7.0 bar p2: 2.0 bar

