

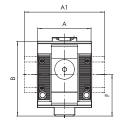
Air take-off

»SYNTESI« series



Art. No. 144901 Type No. 5626P206





Exemplary illustration

Air take-off for mounting between two »SYNTESI« modules.

The 2-way version, made of nickel-plated brass, has two threaded ports, one facing upwards and one downwards. In the 4-way version, made of technopolymer, there is a threaded connection on each side. Thus, a total of four air outlets are available.

Technical data

Series	Syntesi
Size	2
Max. input pressure	13 bar
Temperature range	-10 to 50 °C
Input	G 1
Output	G 1
Outlet	1 x G 3/8, 3 x G 1/4
Flow rate measurement	$P_2 = 6.3$ bar and pressure drop $\Delta_p = 1$ bar
Flow rate	1500 - 4500 l/min
Medium	Compressed air or other neutral gases
Housing	Technopolymer
A	60.5 mm
A1	95,0 mm
В	81.0 mm
F	42.7 mm



Commercial data

Customs tariff number	84818099
Country of origin	ΙΤ
eCl@ss 5.1.4	27294206
eCl@ss 9.0	27294206
UNSPSC_Code_v190501	27131611
UNSPSC_CodeDesc_v190501	Air manifolds



C1

SUNTESI: AIR TAKE-OFF



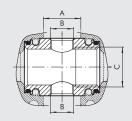
The air take-off is a connecting element that is mounted between two Syntesi® modules. The 2-way version, made of metal and having restrained dimensions, has a threaded port upwards and one downwards. The 4-way version, in technopolymer, has a threaded port on each side. This gives or four additional air outlets for use as required. All Syntesi® modules come with two threaded ports, one on the front and one on the back, for use as air take-off.





TECHNICAL DATA		AIR TAK	E-OFF, SY1	AIR TAKE	-OFF, SY2
Version		PA 2-way	PA 4-way	PA 2-way	PA 4-way
Flow rate of the air take-off at 6.3 bar (0.63 MPa; 91 psi) ΔP 1 bar (0.1 MPa; 1	14 psi) NI/min	1550	500 - 2000	7000	1500 - 4500
	scfm	55	18 - 71	248	53 - 160
Maximum pressure	bar		15	1	3
	MPa		1.5	1	.3
	psi		217	18	88
Min/Max temperature at 10 bar; 1 MPa; 145 psi	°C	From	-10 to 50	From -1	0 to 50
Weight	g	62	100	75	306
Fluid			Compressed air o	r other inert gases	

DIMENSIONS AND ORDERING CODES OF THE 2-WAY VERSION



Code	Description	Α	В	С
5610P100	PA SY1	15.5	1/8"	3/8"
5620P100	PA SY2	27	3/8"	1/2"

C1.43

Z

Syntesi® AIR TAKE-OFF

56	1	1	P	20	1
SYNTESI	SIZE	THREADED INPUT CONNECTION	ELEMENT	TYPE	THREADED OUTPUT CONNECTION
56 Syntesi 5X Syntesi anti-corrosion	1 Size I 2 Size 2	0 Without bushing 1 1/8" port 2 1/4" port 3 3/8" port 0 Without bushing 3 3/8" port 4 1/2" port 5 3/4" port 6 1" port	P Air take-off	20 4-way	0 Without bushing 1 1/8" port 2 1/4" port 3 3/8" port 0 Without bushing 3 3/8" port 4 1/2" port 5 3/4" port 6 1" port

N.B. Besides the below mentioned codes, you can order elements composed at your will according to the key to codes.

Code	Description	Code	Description		
AIR INTAKE, 2-	way version	AIR INTAKE,	4-way version	NOTE	
5610P100	PA SY1	5610P200	PA 4-way SY1 without bushing	Anti-corrosion	version
5620P100	PA SY2	5611P201	PA 4-way SY1 1/8	5X	
		5612P202	PA 4-way SY1 1/4	Example	
		5613P203	PA 4-way SY1 3/8	5X11P201	PA 4-way SY1 1/8 anti-corrosion
		5620P200	PA 4-way SY2 without bushing		
		5623P203	PA 4-way SY2 3/8		
		5624P204	PA 4-way SY2 1/2		
		5625P205	PA 4-way SY2 3/4		
		5626P206	PA 4-way SY2 1		

C1.44

Syntesi® AIR TAKE-OFF



CI

GENERAL TECHNICAL DATA SUNTESI.

Syntesie is an important milestone achieved by Metal Work, the result of thirty years' experience producing air-treatment units. It has been studied in minute detail to obtain the best possible performance in a reduced space and with limited weight. The capacity is much higher than that of other units of the same size.

This modular unit features a very simple yet effective system that requires no brackets, stay bolts or yoke for assembling the elements. The basic version of Syntesi® incorporates numerous functions that are not provided or are only optional with traditional units. Examples are padlockable knobs, additional pneumatic ports on the front and back, flow options from left to right or vice versa, regulators with compensation system - which are accurate even when the upstream pressure changes, with rapid downstream pressure relief - full indelible marking, automatic condensate drain even in size 1, and 360° visual inspection of oil and condensate levels. The basic materials, technopolymer and nickel-plated brass have excellent corrosion resistance. An anti-corrosion version

is available with stainless steel components (screws, plates) or Geomet®-



ľ	7	١.
ľ	É	ï
t		
þ	7	4

GENERAL TECHNICAL DATA Syntesi®

TECHNICAL DATA			SIZE 1			SIZ	ZE 2	
Threaded port		1/8″	1/4"	3/8"	3/8"	1/2"	3/4"	1"
Max. input pressure	bar		15			1	13	,
	MPa		1.5			1	.3	
	psi		217			1	88	
Flow rate	.			See catal	ogue of the various	elements		
Min/max temperature at 10 bar; 1 MPa; 145 psi	°C		from -10 to +50				0 to +50	
Padlockable knob		Tİ	ne knobs of the re	gulators, filter regul			can all be padlo	cked
Fluid					ssed air or other in			
Mounting position		See catalogue of the various elements						
Direction of flow			Flow options right to left or vice versa					
Additional air take-off, for pressure gauges or fittings		1/8", fro	ont and rear, on a		1/4", front and rear, on all modules			
Wall fixing screws			No. 2 M4 screw	-			15 screws	
Certification for potentially explosive atmosphere		3G Ex h C T5 Gc -10°C < Ta < 50°C 3D Ex h C T100 °C Dc						
according to Atex 2014/34/EU rule				₩ II 3D Ex h I	IIC T100 °C Dc			

ANTI-CORROSION VERSION

reated ones (regulator springs).

Differences compared to the standard version:

- stainless steel screws
- stainless steel plate for R, FR, V3V knobs
- Geomet®-treated regulator spring and filter-regulator

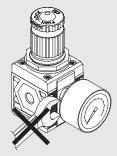
C1.4

RIEGLER

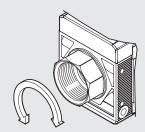
FIXING TO FRONT PORTS

ROTARY BUSHINGS

LASER MARKING







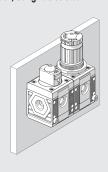


The following is marked indelibly on the body:
- Metal Work trademark

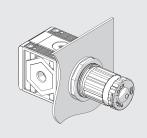
- Code
- Maximum pressure and temperature Degree of filtration or pressure range, where relevant
- Week and year of manufacture
- Atex categoryMade in Italy

MOUNTING OPTIONS

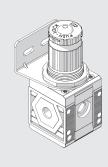
On the wall, using two screws



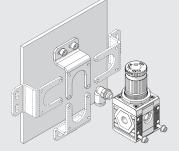
On a panel



Using knob bracket

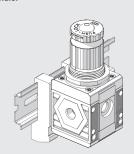


Using a bracket



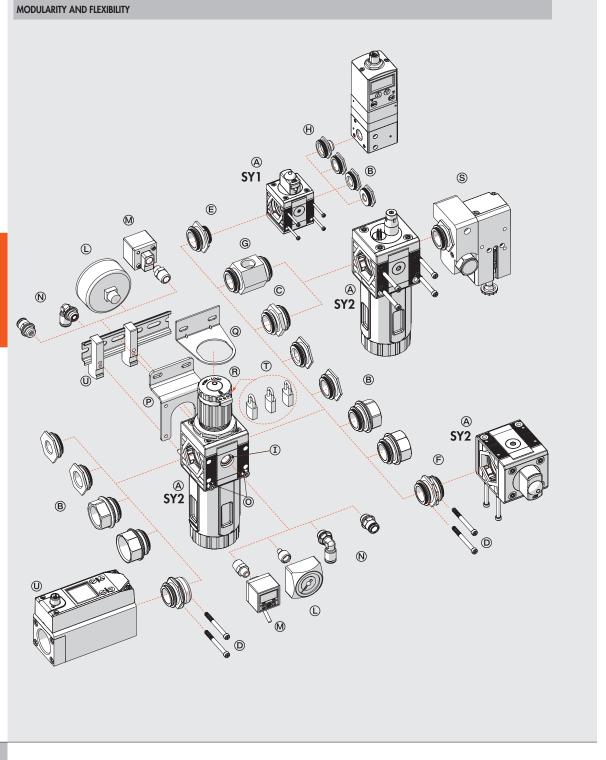
The bracket can be secured in any position, and the fittings can be mounted on the pressure gauge air intake at the back of the unit.

On a DIN EN50022 bar with the apposite adaptator



Page 6 of 10

GENERAL TECHNICAL DATA Syntesi®



C1 A





The various elements of Syntesie (a) can be connected to the air feed and delivery circuit using pneumatic nickel brass or passivated aluminium ports (B) and can be fixed together using nipples ©.

The nipples and ports are easy to remove by unscrewing the two front screws [®]. This solution has numerous advantages:

- Reduced overall dimensions.
- Free composition of multiple elements, without the need for brackets, stay bolts or yoke.
- The threads for the fittings are metallic, allowing high tightening torques, also for tapered threads.

 Maximum flexibility: a unit can be transformed at any time by adding an element or replacing a port with another one, e.g. 1/4" instead of 1/8".

- The air intake port can be the same or different from the outlet port, as desired. Standard Syntesi⊕ ports are: 1/8", 1/4", 3/8" for size 1; 3/8", 1/2", 3/4", 1" for size 2.

It may be necessary to use a vice to insert the bushes into size 2.

The nipples have different functions:

- Nipple © joins two elements of the same size together.
- Size adaptor © can be used to connect an element in the Syntesi® 2 series with one in the Syntesi® 1 series.
- The 90° adaptor (E) can be used to connect two 90° angled elements. For example, it can help directing the regulator knob or the control knob of a sectioning valve towards the user.
- The two-way air intake @ is a simple and cost-effective system which, besides connecting two elements together, has 2 opposing threaded air intakes.

- The adaptor for Regtronic ® can be used to fix the Regtronic 1/4" proportional valve to a Syntesi® size 1 element.

Additional ports ©. On the front and back of ALL Syntesi® elements there is a port (1/8" for size 1, 1/4" for size 2) that can be used for pressure gauges ©, pressure switches @ or, given the high flow rate, as additional air take-off @. These ports are downstream of the element, so, for example, a regulator port can supply air at a set pressure or a filter port can supply filtered air (not valid for activated carbon filter and depurator).

Wall fixing. Only two through screws @ are needed. No bulky brackets or additional flanges are required. The bracket @ can be used to separate

the unit from the fixing wall, e.g. to mount a fitting to the rear port.

Fixing on a DIN EN50022 bar. Can be done using the bracket kit ①.

Regulator fixing bracket ②. Regulators and filter-regulators can also be fixed using a steel bracket ③ that embraces the bell.

Padlockable knob ®. The knobs of regulators, filter-regulator and sectioning valves can all be padlocked. The steel plate is included in the supply. You can insert up to two 3 mm diameter padlocks ® on size 1 and three padlocks on size 2. As an alternative, the sectioning valve can have a steel plate suitable for a single 6 mm diameter padlock.

Safety valve (S). The unit can incorporate a series 70 SAFE AIR® safety valve.

Flowmeter series FLUX 1-2 (1). The unit can incorporate a series FLUX 1 or FLUX 2 flow meter.



UNITS

Syntesi® KEY TO CODES

SUNTESI: KEY TO CODES

KEY TO CODES S	SINGLE ELEMEN	NT			
56	1	1	F	10	1
SYNTESI	SIZE	THREADED INPUT CONNECTION	ELEMENT	TYPE	THREADED OUTPUT CONNECTION
56 Syntesi 5X Syntesi anti-corrosion	1 Size 1 2 Size 2	O Without bushing 1 1/8" port 2 1/4" port 3 3/8" port O Without bushing 3 3/8" port 4 1/2" port 5 3/4" port 6 1" port	F Filter D Depurator C Active carbon filter R Pressure regulator B Filter-regulator L Lubricator ● V Shur off valve A A Progressive starter A S Pressure switches P Air take-off	Varies from element to element	O Without bushing 1 1/8" port 2 1/4" port 3 3/8" port O Without bushing 3 3/8" port 4 1/2" port 5 3/4" port 6 1" port

- The anti-corrosion version of this element is only available with manual actuation.
 Not available in the anti-corrosion version.

56	1	1	٧	10	В	24	L	10	1
SYNTESI	SIZE	THREADED INPUT CONNECTION	ELEMENT 1	TYPE	ELEMENT 2	TYPE	ELEMENT 3	TYPE	THREADED OUTPUT CONNECTIO
Syntesi (Syntesi anti-corrosion	1 Size 1 2 Size 2	1 1/8" port 2 1/4" port 3 3/8" port 3 3/8" port 4 1/2" port 5 3/4" port 6 1" port	F Filter D Depurator C Active carbon filter R Pressure regulator B Filter- regulator L Lubricator ● V Shut off valve A Progressive starter A S Pressure switches P Air Take-off	Varies from element to element	F Filter D Depurator C Active carbon filter R Pressure regulator B Filter- regulator L lubricator ● V Shut off valve ▲ A Progressive starter A S Pressure switches P Air Take-off	Varies from element to element	F Filter D Depurator C Active carbon filter R Pressure regulator B Filter- regulator L Lubricator ● V Shut off valve ▲ A Progressive starter A S Pressure switches P Air Take-of	Varies from element to element	1 1/8" por 2 1/4" por 3 3/8" por 4 1/2" por 5 3/4" por 6 1" port

- \blacktriangle $\:$ Not available in the anti-corrosion version.



Accessories

	Art. No.	Type No.	
Mounting bracket, size 2, standard and anti-corr.	145659	9200717X	
Adapter for DIN rail, size 1 and size 2	145660	9200718X	
Connecting nipple kit, size 2	144696	9210010	
Connecting element 90°,, size 2	145503	9210019	
Size adapter, size 1 - size 2, incl. 4 screws	145504	9210006	
Fastening screw, size 2	145508	9210031	

Spareparts

	Art. No.	Type No.
Threaded port bushing, size 2, G 1	144694	9210014